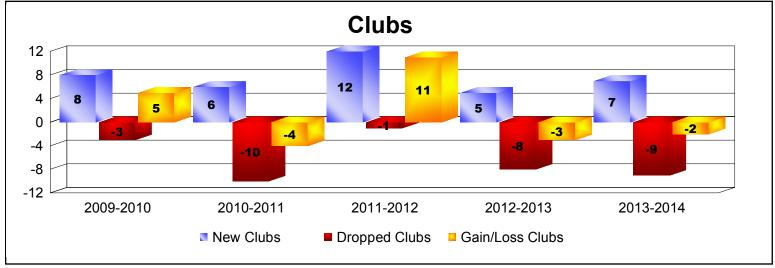
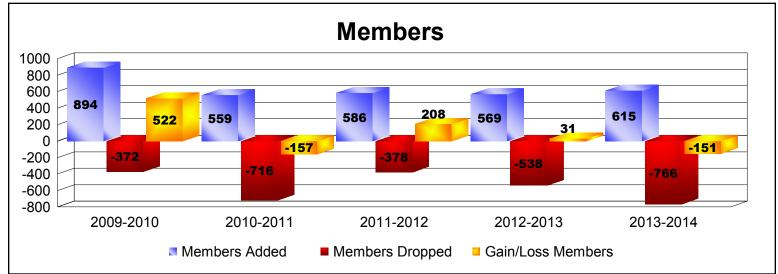
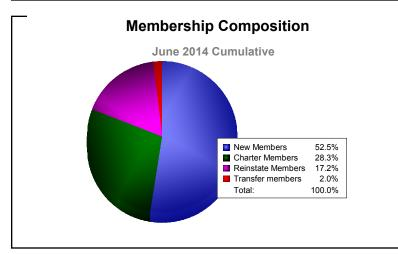
District 323 C

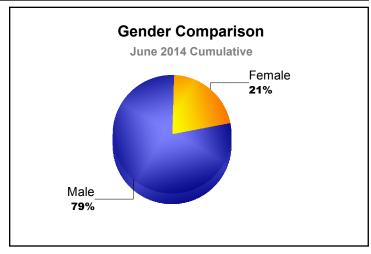
As of June 2014 Cumulative

| Year | New Clubs | Dropped Clubs | Gain/ Loss Clubs | New Members | Charter Members | Reinstate Members | Transfer Members | Total Member Added | Total Members Dropped | Gain/ Loss Members |
|-----------|--------------|------------------|------------------------|----------------|--------------------|----------------------|---------------------|--------------------------|-----------------------------|--------------------------|
| 2009-2010 | 8 | -3 | 5 | 672 | 174 | 46 | 2 | 894 | -372 | 522 |
| 2010-2011 | 6 | -10 | -4 | 190 | 157 | 211 | 1 | 559 | -716 | -157 |
| 2011-2012 | 12 | -1 | 11 | 285 | 268 | 28 | 5 | 586 | -378 | 208 |
| 2012-2013 | 5 | -8 | -3 | 324 | 190 | 48 | 7 | 569 | -538 | 31 |
| 2013-2014 | 7 | -9 | -2 | 323 | 174 | 106 | 12 | 615 | -766 | -151 |
| Average | 8 | -6 | 1 | 359 | 193 | 88 | 5 | 645 | -554 | 91 |









MBR0065 Page 1 of 1 9/2/2014 12:30:29PM